

Corporate Policy and Resources

Thursday, 13th February 2025

Subject: Medium Term Financial Plan 2025/26 to 2029/30 The Budget 2025/26 Capital Programme 2025/26 to 2029/30 Director of Corporate Services (Section 151 Report by: Officer) Contact Officer: Emma Foy Director of Corporate Services (Section 151 Officer) emma.foy@west-lindsey.gov.uk The purpose of the Medium-Term Financial Plan Purpose / Summary: (MTFP) is to set a robust overall framework for the Council's Financial Strategy and spending plans over the next 5 years in support of delivering the Corporate Plan. The report sets out the revised financial plans within the Financial Analysis for changes in Government Funding, the economic environment, local engagement and the priorities for the Council. The plan reflects the revisions to previous estimates and covers the period 2025/26 to 2029/30. The Financial Analysis includes the draft budget for 2025/26 for scrutiny and consideration prior to recommending to Council.

RECOMMENDATION(S):

1. Recommend to Council the approval of the Medium-Term Financial Plan 2025/26 – 2029/30

- 2. Approve the review of Reserves and the proposed use and contributions to both the General Fund Balance and Earmarked Reserves as detailed at 2.8 within the Medium-Term Financial Plan
- 3. Consider and recommend to Council a balanced Revenue Budget for 2025/26 (Appendix 1)
- 4. Consider and recommend to Council the Capital Programme 2025/26 2029/30 (Appendix 4)
- 5. Accept the Statement of the Chief Finance Officer on the Robustness of Estimates and Adequacy of Reserves
- 6. Consider and recommend to Council the Pay Policy Statement (Appendix 6)
- 7. Approve the creation of a new earmarked reserve for Public Realm schemes
- 8. Delegate any housekeeping or changes required due to the final financial settlement and any approvals elsewhere on this agenda, to the Medium-Term Financial Plan to the Section 151 Officer in consultation with the Chairman of this Committee prior to the final consideration by Council on 3rd March 2025.

IMPLICATIONS

Legal: The Council has a responsibility to determine a legitimate balanced budget and Council Tax requirement in compliance with statutory deadlines.

Local Authorities (Standing Orders) (England) (Amendment) Regs 2014 (SI 165) requires that once the budget is approved the minutes of the proceedings must record the names of the persons who cast a vote for the decision, against the decision or abstained.

The Local Government Act 2003 introduced the requirement to comply with the Prudential Code and approve an Annual Treasury Management Strategy. Under the Act, Councils have the freedom to determine the level of borrowing they wish to undertake to deliver their capital programme, subject to it being affordable and sustainable.

Financial: FIN/140/25/CPR/SL

The report presents a balanced budget for 2025/26, without the requirement to support it with funds from the General Fund Balance. It addresses the financial implications arising from the recommended revisions to the MTFP and the requirement to determine the Council Tax for 2025/26 taking into account the approved Tax Base 32,756.75 and Council Tax Surplus £0.276m.

The Provisional Settlement local government finance settlement was announced on the 18th of December 2024 and has been incorporated into this report. Allocations were made for 2025/26 only therefore it is not clear whether these grant streams will continue after 2025/26.

The 2025/26 Draft Budget totals £21.137m and is fully funded and is a balanced budget.

Contributions to Earmarked Reserves total £3.439m and Use of Earmarked Reserves total £0.749m, these exclude capital reserve movements.

The movement on the General Fund Balance is a reduction of $\pounds 0.157$ m and is forecast to be $\pounds 2.262$ m at the end of 2025/26.

The Capital Programme totals £13.848m over the Medium-Term Financial Plan and is fully funded.

Staffing: The Medium-Term Financial Analysis includes budget provision for all approved posts, some of which are funded from grant, capital budgets or Earmarked Reserves.

Equality and Diversity including Human Rights: The Equality Act 2010 places a responsibility on Councils to assess their budget options before taking decisions on areas that could result in discrimination. Where appropriate assessments have been undertaken by the relevant service area.

Data Protection Implications: None directly from this report

Climate Related Risks and Opportunities: The MTFP includes provision for investment in schemes designed to contribute to a reduction in our carbon emissions.

Section 17 Crime and Disorder Considerations: The budget provides resources to fund the costs of the CCTV service

Health and Well Being Implications: The budget provides resources to support the health and wellbeing of our residents. In addition, the Health and Wellbeing Reserve of £186,100 is available to support delivery of better outcomes for our residents.

Title and Location of any Background Papers used in the preparation of this report:

N/A

Risk Assessment:

The Local Government Act 2003 requires the Chief Finance Officer to report on the adequacy of reserves and provisions and the robustness of budget estimates as part of the annual budget setting process.

An analysis of possible budget risks and comment on the level of reserves are included at Appendix 2 of the Medium-Term Financial Plan.

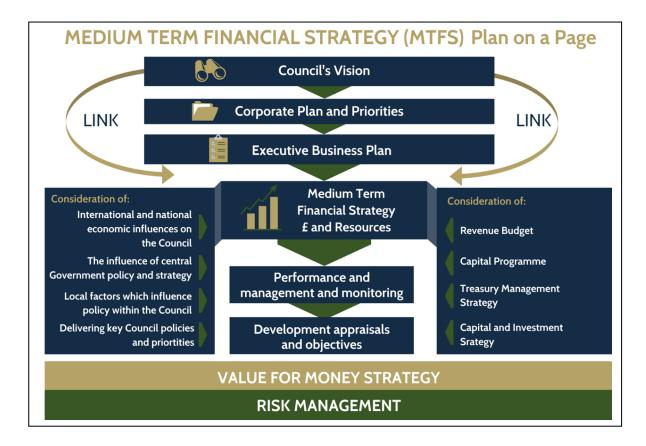
Call in and Urgency:

Is the decision one which Rule 14.7 of the Scrutiny Procedure Rules apply?

i.e. is the report exempt from being called in due to urgency (in consultation with C&I chairman)	Yes		No	X	
Key Decision:					
A matter which affects two or more wards, or has significant financial implications	Yes	X	No		

1. Executive Summary

- **1.1** Presented below is the Medium-Term Financial Plan 2025/26 2029/30 (which includes the Financial Strategy and Medium-Term Financial Analysis). An Executive Summary is contained therein.
- 1.2 The document is central to our financial planning and plays a key role in the budget setting process to ensure that resources are aligned to the Corporate Plan priorities through the setting of the Revenue Budget and Capital Programme. Their impact and risks are considered in the Treasury Management Strategy (scrutinised by the Governance and Audit Committee and recommended to Council for approval).



The Medium-Term Financial Plan – Aims to deliver an annual balanced and sustainable budget whilst considering the context of National and Local funding and its projections over a 5 year period. It ensures that our resources are directed towards delivery of the Council's corporate priorities and includes the Financial Strategy and Medium -Term Financial Analysis.

Financial Strategy sets out through the establishment of objectives, the strategies to deliver the Corporate Priorities whilst ensuring the future financial sustainability of the Council, and to establish the principles on which financial decisions will be made within available resources.

The Medium-Term Financial Analysis (Appendix 1) details, in monetary terms, the specific elements of the budget, our assumptions and estimates in developing a plan which covers a five year period. It is reviewed annually as part of the budget setting process, taking into consideration investment proposals, in year decisions impacting future years, forward planning, service and business planning deliverables and availability of resources. Ensuring we can set a balanced budget for the current year and identifying any funding gaps for future years. A 10-year estimate has also been undertaken, which incorporates the impact of those projects with longer term financial benefits.

1.3 The Revenue Budget 2025/26

The General Fund Revenue Budget 2025/26 (detailed in the table below) reflects a balanced budget and a Net Revenue Budget Requirement of $\pounds 21.137m$ ($\pounds 18.499m$ 2024/25).

Members should be aware; at the time this document has been produced. the budget is based on the provisional one-year financial settlement announced in December by the Minister for the Department of Housing, Communities and Local Government, Rt. Hon Jim McMahon on 18th December 2024. The final settlement has yet to be announced.

The Budget for 2025/26 assumes that the Council approve a Council Tax of $\pounds 248.76$ ($\pounds 241.55$ 2024/25), an increase of 2.98% being the maximum amount allowable under the Government's referendum limit of up to 3% or $\pounds 5$ (whichever is the greater). This approach supports our future financial sustainability.

With an approved tax base of 32,756.75 Council Tax income of £8,148,600 will be budgeted for (32,093.99 and £7,752,300 2024/25). (The Medium-Term Financial Analysis assumes an ongoing 1.5% increase in taxbase each year.) The Revenue Budget is detailed below and is analysed by our Service Clusters

Our People – Strategic Focus: Health & Wellbeing, Education & Skills, Vulnerable Groups & Communities i.e. Benefits, Homelessness and Housing, Community Grants, Employment & Skills Partnership, Arts & Leisure

Our Place – Strategic Focus: Economy, Housing Growth, Public Safety & Environment i.e. Building Control, Licensing, Food Safety, Car Parks, Asset Management, CCTV, Domestic Waste Collections, Development Control, Economic Development

Our Council – Strategic Focus: Customer, Finances, Staff & Members i.e. Finance, Human Resources, Committee Administration, ICT, Change Management, Business Improvement, Elections, Corporate Fraud, Debtors, Local Tax Collection, Local Land Charges, Crematorium, Commercial Properties, Customer Relations, Green Waste Service, Bulky Waste Collections, Trade Waste, Markets

The table below details the proposed revenue budget 2025/26 for approval and is compared to the original budget 2024/25 and analysed over our Service Clusters (Corporate Plan themes) and includes other elements of operating expenditure and movements in reserves resulting in a £21.137m Budget Requirement (£18.499 2024/25), an increase of £2.638m. Further analysis of the Budget is contained within Appendix 1 of the Medium-Term Financial Analysis

	Base Budget 2024/25	Forecast Budget 2025/26
Cluster	£	£
Our Council	8,224,800	8,461,200
Our People	1,715,100	2,121,700
Our Place	4,705,100	5,052,900
Grand Total	14,645,000	15,635,800
Interest Receivable	(658,200)	(524,700)
Investment Income - Property Portfolio	(1,568,400)	(1,552,700)
Drainage Board Levies	531,900	556,100
Parish Precepts	2,700,700	2,823,900
Interest Payable	692,700	686,000
MRP/VRP (repayment of borrowing)	959,300	980,100
Net Revenue Expenditure	17,303,000	18,604,500
Transfer to / (from) General Fund	(52,700)	(156,600)
Transfer to / (from) Earmarked Reserves	1,248,600	2,689,500
Amount to be met from Government Grant or Council Tax	18,498,900	21,137,400
Funding Income		
Business Rate Retention Scheme	5,796,700	6,654,900
Collection Fund Surplus - Council Tax	290,000	275,600
Parish Councils Tax Requirement	2,700,700	2,823,900
New Homes Bonus	845,300	499,400
Other Government Grants	1,113,900	2,735,000
Council Tax Income	7,752,300	8,148,600
TOTAL FUNDING	18,498,900	21,137,400

Balanced Budget / Funding Target

1.4 Significant Movements

The significant movements between the 2024/25 and 2025/26 budget include.

0

0

Expenditure Pressures

- £0.761m staff resourcing, pay awards and changes to Employers National Insurance, employers contribution rates and increased Pension Deficit Contribution
- £0.100m for the continuation of 24 hour CCTV service
- £0.015m inflation applied to supplies and services, premises, transport and employees
- £0.132m Contracts
- £0.024m Drainage Board Levies

• £0.021m increase in Minimum Revenue Provision (MRP)

Expenditure Savings

- £0.019m reduction in revenue contingency budgets
- £0.007m saving in interest payable on borrowing

Additional Income

• £0.146m Fees and Charge Review

Income Reduction

- £0.019m reduction in income for the Wellbeing Contract
- £0.134m Interest from Investments

Additional Funding

- £0.396m Council Tax increase of 2.98%
- £0.858m Business Rates 1-year Financial Settlement
- £1.525m Extended Producer Responsibility funding (transferred to reserves)
- £0.096m Provisional Funding Settlement

The movement in net contributions from reserves total £1.337m.

1.5 Review of Earmarked Reserves

The Council's Corporate Policy and Resources committee considered the level of earmarked and general fund reserves as its meeting on 9th January. Members considered the purpose and balance on each of the Council's reserves. Reserves no longer required were removed and the committee also set a minimum general fund balance of between £2.0m and £2.5m which is reviewed annually.

In addition, and detailed in full at 2.8 of the Medium-Term Financial Plan the table below details the estimated year end reserve balances over the medium term. It takes account of current expectations of the 2024/25 outturn position, the movement in reserves for capital investment financing, contributions to and from reserves for the purposes of service and project investment.

	CURRENT YEAR			MTFP		
RESERVE	2024/25 £	2025/26 £	2026/27 £	2027/28 £	2028/29 £	2029/30 £
General Fund Working Balance	2,418,928	2,262,328	2,141,628	2,141,628	2,141,628	2,141,628
Earmarked Reserves	16,468,061	12,657,461	13,124,161	13,164,961	13,024,261	13,521,161
Capital Receipts	898,152	5,718,654	5,837,858	5,866,577	5,895,952	5,905,952
TOTAL	19,785,141	20,638,443	21,103,647	21,173,166	21,061,841	21,568,741

	CURRENT YEAR			MTFP		
EARMARKED RESERVES	2024/25 £	2025/26 £	2026/27 £	2027/28 £	2028/29 £	2029/30 £
Service						
Investment/Renewals	3,099,540	4,236,940	4,984,640	5,049,940	4,909,240	5,406,140
Contingency/Risk	5,748,134	5,320,234	5,104,734	5,080,234	5,080,234	5,080,234
Investment for Priorities	7,620,387	3,100,287	3,034,787	3,034,787	3,034,787	3,034,787
Grand Total	16,468,061	12,657,461	13,124,161	13,164,961	13,024,261	13,521,161

1.6 The Capital Investment Strategy (Appendix 3)

The Capital Investment Strategy forms a key part of the Council's overall corporate planning framework. It provides a mechanism by which the Council's capital investment and financing decisions can be aligned with the Council's over-arching corporate priorities and objectives over a medium term (five year) planning horizon. Providing a framework to enable both revenue and capital investment decisions which contribute to the achievement of the Council's priorities and objectives as set out in the Corporate Plan.

1.7 The Capital Investment Programme (Appendix 4)

The Capital Programme 2025/26 to 2029/30 provides a plan of future capital investments totalling £13.848m with £8.643m estimated for 2025/26. The programme is monitored in year through the Corporate Policy and Resources Committee and is reviewed bi-annually and may result in significant changes as business cases for schemes are developed or schemes re-profiled over financial years due to external factors.

Service Cluster	Estimate 2025/26 £	Estimate 2026/27 £	Estimate 2027/28 £	Estimate 2028/29 £	Estimate 2029/30 £	Total Capital Programme £
Our Council	547,100	99,300	149,600	96,100	67,700	959,800
Our People	1,632,400	736,200	736,200	736,200	736,200	4,577,200
Our Place	6,427,916	105,000	479,400	928,800	335,000	8,276,116
Corporate	35,200	0	0	0	0	35,200
Grand Total	8,642,616	940,500	1,365,200	1,761,100	1,138,900	13,848,316

There are a number of significant programmes of work, which at this time have not been the subject of a full financial appraisal, and to that end Members should be aware that the estimates within this programme could go up and/or down by 50%.

Members are asked to approve the Budget only and receive reports for specific schemes prior to approval to spend, in accordance with financial regulations. This excludes business as usual schemes such as replacement and renewal programmes i.e. Strategic Asset Management Plan, Vehicle replacement programme, ICT replacement programme where approval to spend is recommended within this report.

CAPITAL FINANCING	Estimate 2025/26 £	Estimate 2026/27 £	Estimate 2027/28 £	Estimate 2028/29 £	Estimate 2029/30 £	Total Capital Programme £
Grants & Contributions etc	2,126,082	736,200	736,200	736,200	736,200	5,070,882
Useable Capital Receipts	51,700	0	0	10,000	0	61,700
Reserves	6,066,434	204,300	629,000	1,014,900	402,700	8,317,334
Borrowing	143,000	0	0	0	0	143,000
Section 106 Contributions	255,400	0	0	0	0	255,400
Total Capital Programme Funding	8,642,616	940,500	1,365,200	1,761,100	1,138,900	13,848,316

The Capital Investment Programme is to be funded from.

The detailed Capital Investment Programme is attached at Appendix 4 for consideration and recommendation to Council.

1.8 Robustness of Estimates and Adequacy of Reserves

In accordance with Section 25 of the Local Government Act 2003, the Council's Chief Finance Officer is required to report on the robustness of estimates, the adequacy of reserves and the prudence of capital investment decisions. This information enables a longer-term view of the overall position to be taken.

It is the professional opinion of the Chief Finance Officer that the overall adequacy of the total level of reserves and the robustness of estimates is integral to the sign off of the overall agreed budget. The Chief Finance Officer having taken into consideration risks, sensitivity analysis, benchmarking and resilience information, can confirm that the budget assumptions are relevant, estimates are robust, the adequacy of reserves is satisfactory, and the capital programme is affordable; further detail is included within the Medium Term Financial Analysis (paragraph 4)

This year a detailed report on reserves was brought to the Corporate Policy and Resources Committee to enable debate, challenge and scrutiny of the level of reserves held by West Lindsey.

SECTION 2 – THE FINANCIAL CONTEXT

2.1 Introduction

Since the commencement of government funding cuts in 2010/11 the Council has effectively managed a significant reduction in Settlement Funding Allocation (an amount set by Government as a calculation of our funding need).

Managing this level of reductions has been achieved through sound financial. management through its Financial Strategy initiatives to reduce expenditure, increase income and generate new income streams. In addition to benefitting from the Government's New Homes Bonus, a reward grant to reflect our growth in housing and changes and increase in growth from our Business Rates.

The Council's aim over this period was to become non-reliant on Government. Our income from local taxation (Council Tax and Business Rates) is 85% (46.6% 2010/11)

Income from Customer and Client receipts and Investment Property Portfolio has increased income levels from £3.363m to £8.880m (264%) during that period and reflects the success of the fees and charges policy and commercial strategies.

The Council is proud to have continued to deliver award winning services for our residents during a prolonged period of austerity. Our budget setting process has been given the accolade of a High Assurance rating by our internal auditors and our Statement of Accounts and Value for Money assessments receive Unqualified Audit Opinions, confirming that our financial management is sound, and statements provide a true and fair view of the organisation's financial standing.

2.2 National Context

The draft financial settlement for Local Government 2025/26 was announced in December 2024 by the Minister of State for Local Government and English Devolution, Jim McMahon MP.

The main points affecting this Council were.

- £39bn more funding for local Councils
- Providing a 6.0% increase in national level core spending power
- Council Tax referendum limit of 3% or £5 whichever is the greater for district councils to help councils invest in services they provide to residents whilst protecting hard-working taxpayers from unfair hikes in rates.
- A new one-off Recovery Grant worth £600m which is targeted at places with greater need and demand for services and less ability to raise income locally.
- A new one-off allocation of New Homes Bonus Funding for 2025/26.
- Removing of the Rural Services Delivery Grant
- Additional Funding for the increase to employer national insurance contributions from 1st April 2025

2.3 Local Context

There are a number of factors which affect the funding available to us, the way we use this funding and how we can be affected by external factors.

National Economy and inflation

We are currently seeing inflation reducing from high levels not seen in the last decade, with the cost of food, fuel and utilities being the main factors. We are currently expecting to see increased costs across our revenue expenditure for the supply of contracts, goods and services because of increased employer national insurance contributions which are due to come into force from April 2025. Our General Fund Working Balance is currently within the £2.0m - £2.5m minimum range and will mitigate any in year budget pressures.

Devolution

In December 2024, the Government published the English Devolution White Paper, setting out ambitions to boost economic growth and reduce regional inequalities by driving forward Devolution Deals across all areas of England.

Running parallel to Devolution, the White Paper also set out plans for Local Government Reorganisation, representing the largest reform of local

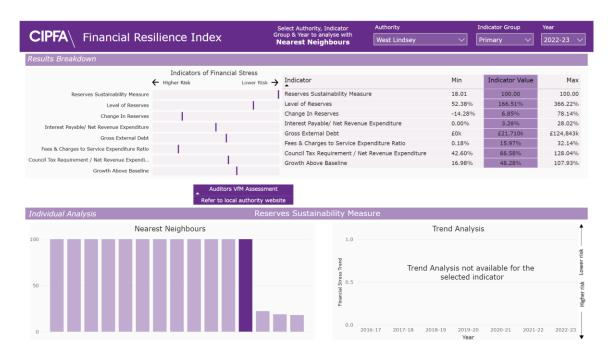
government since 1974. If delivered, these plans will see all 164 District Councils in England replaced with larger unitary authorities in an effort to streamline local government services and create efficiencies.

Fairer Funding and Business Rates Retention Scheme

A one-year financial settlement has been announced, and again delays to both the reviews of local government funding are now expected for 2026/27. This results in continued uncertainty of future funding for the Council. We have been pro-active in ensuring that we prepare for any reductions by taking a prudent approach to setting the Medium-Term Financial Plan The one-year settlement has however given us another year of resources we otherwise may not have had. The table below shows the Core Spending Power for West Lindsey DC based on the Local Government Settlement 2025/26.

West Lindsey	2021/22	2022/23	2023/24	2024/25	2025/26
	£m	£m	£m	£m	£m
Settlement Funding Assessment	3.023	3.023	3.252	3.375	3.425
Compensation for under-indexing the business rates multiplier	0.157	0.309	0.534	0.657	0.691
Council Tax Requirement excluding parish precepts	6.711	7.069	7.434	7.752	8.121
New Homes Bonus	0.719	0.924	0.561	0.845	0.499
Recovery Grant	0.000	0.000	0.000	0.000	0.305
Rural Services Delivery Grant	0.498	0.498	0.556	0.644	0.000
Services Grant	0.129	0.347	0.122	0.021	0.000
Grants rolled in	0.126	0.133	0.017	0.017	0.000
Services Grant/Funding Guarantee Grant	0.129	0.138	0.448	0.316	0.586
Domestic Abuse/Safe Accommodation Grant	0.032	0.032	0.034	0.034	0.035
Core Spending Power	11.524	12.473	12.958	13.662	13.662

2.4 How we compare – Financial Resilience.



2.5 General Fund Balances

The Council sets a minimum revenue balance of between £2.0m - £2.5m. This was approved by Corporate Policy and Resources Committee in January 2025.

2.6 Earmarked Reserves

The Council holds Earmarked reserves for the purpose of

- Investment in Corporate Priorities
- · Service investment and replacement/renewals
- Contingencies and Risks

We estimate that there will be a balance of £16.605m of earmarked reserves as at 31.3.2025 reducing to £13.452m by 31.3.2030 taking into account revenue and capital spending plans.



MEDIUM TERM FINANCIAL PLAN 2025/26 – 2029/30

Including: Financial Strategy, Medium Term Financial Analysis 2025/26 to 2029/30, Budget 2025/26, Capital Programme 2025/26 to 2029/30

MEDIUM TERM FINANCIAL PLAN

- Section 1 The Medium-Term Financial Strategy
- Section 2 The Medium-Term Financial Analysis
- Section 3 The 2025/26 Revenue Budget
- Section 4 Capital Investment Programme and Financing
- Section 5 Treasury Management Strategy
- Section 6 Human Resources Statement

APPENDICES

Appendix 1 Medium Term Financial Analysis (Revenue Budget Summary)

Appendix 2 Risk Register

Appendix 3 Capital Investment Strategy

Appendix 4 Capital Investment Programme 2025/26 – 2029/30

Appendix 5 Analysis of Capital Financing

Appendix 6 Pay Policy 2025/26

Appendix 7 Human Resources Statement 2025/26

MEDIUM TERM FINANCIAL PLAN

2025/26 - 2029/30

1. Introduction

The Medium-Term Financial Plan (MTFP) is the primary strategic financial document for this Council and is a key part of the Council's Policy and Budget Framework and financial planning process.

This document will support the national and local context as set out in the Executive Business Plan, the commitments of the Council to achieve objectives, deliver services, invest in capital development and establish the principles on which financial decisions will be made within available resources.

2. Governance

This document meets a number of regulatory requirements and good practice:

- The requirement for the Local Authority to agree a balanced budget for each financial year prior to the start of that year.
- The requirement for the Local Authority to establish the level of Council Tax for the coming year on the basis of that budget.
- Meet best practice (supported by CIPFA) by setting out the coming year's budget in addition to a 5-year MTFP.

In October 2018 the Chartered Institute of Public Finance and Accountancy (CIPFA) published a Financial Management Code (FM Code) which has been designed to support good and sustainable financial management throughout the full financial planning cycle, budget planning, setting, monitoring, reporting and statutory reporting.

The framework sets explicit standards of financial management, complying with these standards will be the responsibility of elected Members, the Chief Finance Officer and the Management Team.

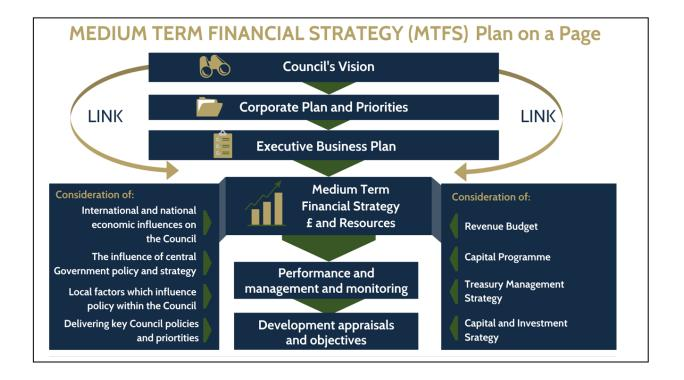
The framework will provide assurance in the prudent use of public resource, effective management of those resources, adherence to legislative requirements for which we are responsible and provide evidence of good governance.

1.1 Introduction

Our MTFP provides a five-year time horizon for West Lindsey District Council and sets out a high-level financial strategy and where possible proposals being considered to deliver a sustainable budget position. In addition, the MTFP attempts to reflect the longer-term impact of the decisions of the Council and shows how some of our major projects will contribute in the years beyond the five-year time horizon.

The Financial Strategy will focus on the delivery of growth to increase our tax bases and subsequently funding from local taxation and the reduction of costs through the realisation of cashable savings from efficiencies gained from the review of services and introduction of new technology to contribute to the financial sustainability of the Council.

The MTFP is designed to complement the values set out in the Corporate Plan and deliver the key priorities of the Council by supporting the following values and approach. It also takes reflects the implications and resourcing needs to deliver the Executive Business Plan initiatives.



The Corporate Plan details the values which guide our working:

- 1. To put the customer at the centre of everything we do
- 2. To act as One Council
- 3. To be business smart, to act on evidence and take advantage of opportunities, thinking creatively and getting things done.
- 4. To communicate effectively with all stakeholders
- 5. To have integrity in everything we do

Our MTFP supports these values and the Executive Business Plan objectives with the following principles:

- To focus on achieving outcomes
- To drive a robust and sustainable financial position
- To support growth and service delivery, utilising the Council's resources
- To ensure finance decision making is based on robust, risk assessed business cases that clearly match our ambitions.

The MTFP will deliver against these objectives and principles by:

- Explaining the financial context, over the medium term, within an uncertain economic and funding environment in which the Council is set to operate.
- Helping to ensure that the Council's financial resources are directed to support delivery of the Corporate Plan priorities and value for money.
- Providing a medium term forecast of resources and expenditure and to illustrate the financial effects of existing financial commitments, both revenue and capital, over the medium term, and to inform transformational and commercial strategies necessary to achieve a balanced budget.
- Maximising the Council's resilience and management of risk and volatility, including maintaining adequate risk reserves
- Effectively managing the Council's land and property assets by undertaking a prudent level of capital investment in addition to maximising returns on new investments
- Establishing a robust, stable and sustainable budget capable of withstanding future financial pressures

1.2 Value for Money

The Council has limited resources. It is therefore vital these resources are deployed in the most efficient and effective way to secure excellent services for the residents of West Lindsey. This is ever more important as WLDC has had to deal with austerity and contribute towards the Public Sector spending reductions. Now more than ever it is vital that the Council seeks to achieve the most possible benefit in terms of Value for Money from the ongoing process of optimising the relationship between resources and outcomes. This is achieved through a focus on.

• **Economy** – minimising the cost of resources used or required: reducing inputs for the same outputs.

- Efficiency producing the same or better outputs by doing things differently and reducing the inputs required.
- Effectiveness deploying resources to meet objectives.

Our strategy is to embed Value for Money throughout the organisation for all activities, business processes and business planning.

The Council has responded to the financial challenges in a systematic approach to achieving value for money and by embedding the right culture throughout the organisation by:

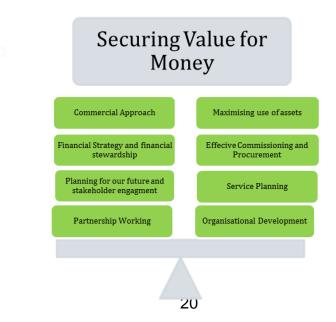
- Investing in communities (to help themselves and others)
- A more commercial council to generate additional income and identifying opportunities that align with resident's needs.
- Modern, innovative and collaborative utilising the best technology and commissioning delivery to achieve outcomes.

This has resulted in WLDC maintaining a strong track record of identifying and delivery savings and efficiencies whilst protecting priority services.

Our benchmarking toolkit, CFO Insights national data sets such as the Government financial returns. West Lindsey have developed the use of the tool as a means of delivering VFM through a selection of services in the following ways:

- Helping performance improvement and transformation planning
- Locating potential income generating opportunities
- Supporting budgeting and spending decision making
- Provide transparency in relation to scrutiny questions.

The diagram below illustrates the framework West Lindsey has in place to ensure the delivery of Value for Money, which is underpinned by a robust approach to decision making.



Value for Money achievements can be demonstrated throughout the following actions:

- To understand the financial returns on investments
- To understand the absolute and relative cost of providing services through benchmarking our costs and performance
- To assess business case proposals for VFM
- To monitor and scrutinise on-going performance measured against business plans.
- Managing our customer needs and demands and understanding how that impacts on services.
- Appropriate procurement procedures
- Reviewing and measuring outcomes

1.3 Commercial Approach

West Lindsey has embedded a commercial approach to the delivery of all services.

In addition, we will consider capital investment as a means in which to deliver our corporate priorities and where appropriate to generate revenue returns.

Decisions are made in line with existing policies and as a result of compelling business cases, which are fully supported by cost benefit analysis to inform financial viability, in addition we undertake extensive due diligence. West Lindsey uses a five step Business Model ensuring Financial, Legal, Operational, Strategic and Commercial implications are considered and all risks assessed to enable informed choices.

1.4 Partnership Working

West Lindsey District Council aspires to be a good partner for service delivery and has a successful enabling role in encouraging collective responsibility in our communities. By working in partnership with other agencies, Councils, Parish Councils, other public sector organisations, voluntary groups and community groups in addition to the private sector, has secured better outcomes in the form of inward investment, pooled resources, cohesion and engagement with residents and built effective relationships.

1.5 Strategic Asset Management Plan

West Lindsey's Strategic Asset Management Strategy will demonstrate that we have in place an effective management framework, which actively maximises the value for money achieved from existing assets. It also provides a strategic context for future investments. To achieve the best possible outcomes condition

surveys are undertaken on our properties to ascertain the extent of works to be undertaken, which subsequently informs the MTFP.

1.6 Organisational Development

In order to deliver an ambitious Corporate Plan against finite resources, the Council needs people who have the skills, knowledge, attitude and flexibility which supports this. We will look to embed a Value for Money culture where staff are empowered to deliver against Council values and to encourage them to challenge inefficiencies and waste. Team leaders and managers are responsible for delivering services 'right first time' and ensure VFM exists in the day-to-day management of their services.

We are committed to investing in our greatest asset 'our staff' to ensure continued professional development, opportunities for development and growth and robust succession planning to ensure we remain fit for the future.

The Council as a learning organisation approves the Workforce Development Plan in addition to a Member Development Plan which is in place to support elected members.

1.7 Business Planning

The business planning process focuses services in identifying opportunities for cost reduction, income generation and alternative methods of service delivery such as partnership working. Where appropriate these opportunities will be pursued over the medium term with further opportunities being identified and undertaken over the life of the MTFP. These plans are then translated into business cases, projects and ultimately individual work plans.

Annual service plans are used to monitor service and individual performance plans are part of the Golden Thread to how services will contribute to achieving our corporate objectives.

1.8 Commissioning and Procurement

We will seek to deliver value for money to the local taxpayer by maximising best value on every pound spent on commissioning and procurement. We will be commercially aware, provide clarity on our expectations to our supply chain, continuously review and ensure our procedures are efficient and seek to achieve maximum benefits from our systems.

The Council manages its contracts carefully and reviews them regularly, which not only delivers significant savings in year, but also identifies further opportunities to reduce operating costs and better achieve the Council's outcome.

1.9 Capital Investment Strategy (Appendix 3) and Capital Investment Programme and Financing (Appendix 4/5)

The Council invests significant sums in a wide range of projects. At this stage the Capital Programme can only be estimated as the costs, levels of grant funding and other funding sources are yet to be confirmed. Schemes and projects are subject to future reports to the Corporate Policy and Resources Committee for approval to spend on an individual basis. Projects include.

- Regeneration and housing schemes, which bring inward investment from the private sector and the opportunity for significant grant funding, in turn generating additional income for the Council and economic and social benefit for the wider economy.
- Investment in technology, to achieve efficiencies and cost savings.
- Investment in our own property assets to ensure fit for purpose facilities for service delivery.

1.10 The Treasury Management Strategy

The Strategy has been scrutinised and recommended to full Council by the Governance and Audit Committee.

The Council invests money in a wide range of financial institutions and the investment interest earned is used to support the budget. The major issue for treasury management over the MTFP will be the significant difference between investment rates and borrowing rates, where the cost of carry of borrowing will exceed investment interest. Therefore cash flow management and monitoring of interest rate forecasts will be a key focus.

Emphasis continues to be placed, in line with the Treasury Management Strategy, on mitigating counterparty risk by giving preference to security and liquidity. This has resulted in greater use of investments with higher security and increased liquidity. The Strategy supports a policy of limiting the need for external borrowing by the utilisation of internal funds.

The Minimum Revenue Provision (MRP) Policy provides options on what is considered prudent provision for the repayment of debt.

1.11 Borrowing for Capital Investment

For the Council to achieve its corporate priorities, reduce cost and increase revenue income streams, it is expected that a significant amount of capital investment will be required, funded from Prudential Borrowing.

Borrowing form external sources will only be undertaken after consideration of our cash flow requirements. In addition, any external borrowing will be prudent, affordable and sustainable and as such will be informed by robust business cases and in the main should have no impact on the council taxpayer. Any external borrowing is usually undertaken to maturity, i.e., repayable at the end of the borrowing term.

1.12 Financial Sustainability

The sustainability of our plans is underpinned by ensuring a good working relationship with the private and community sectors which develops trust and encourages collaboration where possible. The use of grants and enabling funds to support both sectors will create a future infrastructure that will continue to support district communities beyond the initial investment/contribution.

These opportunities will not come without risk; however, the approach will always be to mitigate risk where possible and ensure that decisions are evidence based and transparent on inherent risks.

In providing a forecast for the five years on a sustainable basis there are a number of assumptions that have been made.

The key assumptions are:

- That we will be able to borrow for self-funding capital investments and generate financial benefits that at least equal to the cost of borrowing including the minimum revenue provision (MRP), a regulatory requirement on Local Authorities
- We assume that we will generate significant revenue from new income streams from investment in assets.
- We will generate efficiencies through service redesigns and the implementation of digital strategies for the benefit of our customers.

1.13 The Pay Policy Statement (Appendix 6)

Under Section 40 of the Localism Act the Council must approve and publish a Pay Policy Statement for each financial year. Pay policies can be amended during the financial year and full Council or a meeting of Members must be offered the opportunity to vote before large (£100k or above) salary packages are offered.

The purpose of the Pay Policy Statement is to ensure transparency and accountability with our approach to setting pay.

The Pay Policy Statement identifies.

- The level and elements of remuneration for each chief officer
- The remuneration of the lowest paid employees
- The relationship between the remuneration of chief officer and other officers; and
- Other specific aspects of chief officer remuneration and other discretionary payments

Remuneration in this context is defined widely to include not just pay but also charges, fees, allowances, benefits in kind, enhancements of pension entitlements and termination payments.

2. The Medium-Term Financial Analysis

2.1 Introduction

The Medium-Term Financial Analysis provides a 5-year estimation of our Net Revenue Expenditure and highlights the level of resources required to set a balanced budget in future years.

For 2025/26 the Budget has been based on the approved budgets for each Committee and in line with the draft 2025/26 Local Government Financial Settlement.

Future years are difficult to predict due to uncertainty in relation to the outcome of the review of Local Government Funding, which includes a number of elements including the overall financial settlement, the Fairer Funding Review, the Business Rates Reset and the Business Rates Retention Scheme where a rethink may be required due to the affect Covid-19 has had on tax payers. We have however assumed a reduction in business rates from 2026/27.

These unknown impacts and the level of financial risk that the Council may be exposed to will require regular monitoring and a mid-year update will provide some indication of likely outcomes as the consequences become clear.

Prudently the Council has established a suitable level of general fund and earmarked reserves to help to mitigate any future year shortfalls to balance the budget over the medium term. It is possible however that efficiency savings will need to be found in the medium to longer term once the government has reviewed the local government funding system together with the way Council's retain an element of business rates.

2.2 The Budget Planning Cycle

The Budget planning process has achieved a High Assurance Rating from our Internal Auditors and includes the following actions.

- Meetings with Budget Managers to ensure resources align to the delivery of Corporate Priorities and to review budgets, identifying ongoing pressures/savings and horizon scanning for future issues, including political, economic or legislative implications.
- Business Planning reviews have been undertaken to identify further income generation opportunities and budget reduction proposals, which can be delivered to ensure a sustainable budget.

- A robust Fees and Charges review, which resulted in an increase in income budgets of £0.049m against the 2025/2026 budgets approved as part of the 2024/2025 Medium Term Financial Plan. Full details of proposed fees and charges were presented to Policy and Resources Committee in November 2024.
- Regular updates have been provided to Management Team who have also reviewed, challenged and proposed inclusion of the pressures and savings incorporated into this budget which have not already been approved by this Committee.
- Regular meetings have been held with the Chairs and Vice Chairs of Committees to ensure they are fully engaged in the process.
- Inclusion of the revenue implications of the Capital Programme 2025/26-2029/30
- Consultation with Parish Councils, residents and business rate payers has been undertaken and feedback has been considered when setting the budget.
- The review of Earmarked Reserves has identified a need to increase reserves to support delivery of strategies and plans.

2.2 Budget Assumptions

There are a number of other assumptions which contribute to the financial estimates provided, the major assumptions include.

- Employees Pay award 3.0% 2025/26 and 2.5% thereafter.
- Pensions Employers contribution primary rate (employers' contribution) assumed at a 1% increase for each tri-annual period from 2026/27 onwards. Employers' contribution secondary rate (deficit reduction payment) assumed at a 9% increase for each year from 2026/27 onwards.
- Council Tax increases of 2.99% in 2024/25 and then 2.99% onwards with annual tax base growth of 1.5%
- NNDR as per the financial settlement.
- Contractual inflation applied where required.
- New Homes Bonus no new allocations from 2026/27 onwards.
- Utilities Electricity 10%, Gas 0% and Water 7.5%
- Capital Programme is based on best estimates of total investment, total borrowing; use of reserves; impact on revenue.

2.4 Council Tax

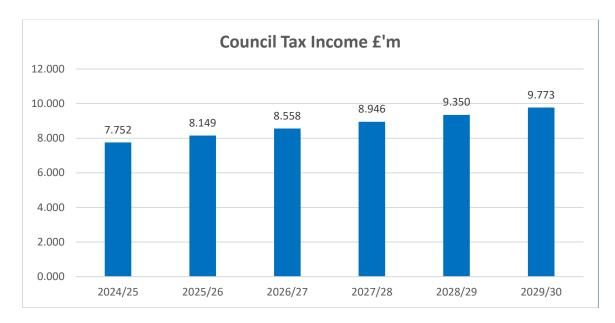
The Tax Base for 2025/26 has been approved at 32,756.75 (32,093.99 2024/25) reflecting growth of 2.07% (1.25% 2024/25). The MTFP includes annual growth rate of 1.5% for future years.

In terms of actual Council Tax, the Council's current strategy is to increase Council Tax to the Governments maximum capping levels (Assumed 2.98% for 2025/26 and 2.99% thereafter), this strategy helps to support future sustainability.

The Council Tax increase for 2025/26 is proposed at a 2.98% increase (2.99% in 2024/25) giving a Band D equivalent Council Tax of £248.76 (£241.55 2024/25).

Within the Medium-Term Financial Analysis below we have assumed a 2.99% increase for 2026/27 onwards and a collection rate of 98.3% which is above the National Average.

In addition, the Council Tax Surplus for 2025/26 has been calculated to be £0.276m (£0.290m 2024/25) and will be included in the budget.



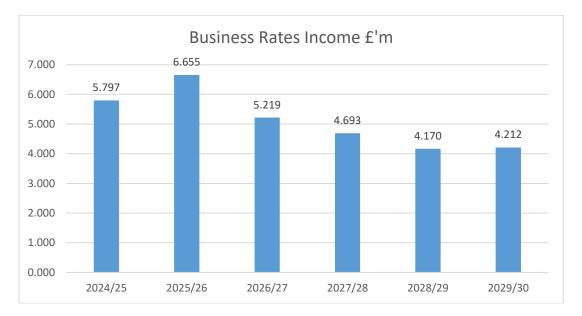
2.5 Business Rates

A further one-year settlement for 2025/26 is estimated to provide business rates income of £6.655m (£5.797m 2024/25).

We will continue to benefit of continuing to be a part of the Lincolnshire Business Rates Pool, provides an additional benefit of £0.572m (£0.518m 2024/25) being 60% of the levy which would have been payable to the Government.

For future years, with the impending review of the Business Rates Retention Scheme and in addition a potential full or partial reset, we are likely to experience reductions in business rates income.

Whilst full details of any new schemes not yet known there will also be the impact of the Fairer Funding Review, both of these proposals bring significant change to the local government financing and have been delayed, initially due to the need to focus on the Brexit deal and subsequently due to the demands in responding to the Covid-19 pandemic and the effect this has had on local government finances. It is expected that the new funding models will be implemented by 2026/27, and there are ongoing demands from the sector that a 3-year settlement funding deal would aid future financial planning for Local Government. We have taken a prudent approach to our forecasts and are estimating income from Retained Business Rates over the medium term detailed below:



2.6 New Homes Bonus

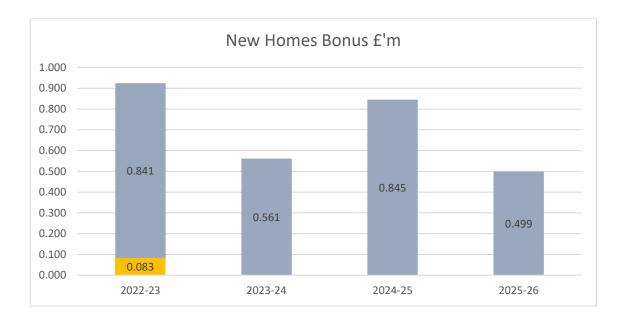
The New Homes Bonus was introduced in 2011/12 by Central Government and payable to local councils to incentivise housing growth in their area. It is based on the amount of extra Council Tax revenue raised for new-build homes, conversions and bringing long term empty properties back into use. There is also an extra payment for providing affordable homes.

As part of the one-year funding Settlement the scheme has again been extended for a further year and will result in an additional £0.499m being received in 2025/26.

In total the Council will have received £16.731m of New Homes Bonus Grant which has been earmarked and or used to support investment in growth and regeneration.

It is assumed that there will be no new allocations beyond 2025/26 but if a share of the central balance is distributed it will be contributed to the Investment for Growth Reserve.

Our strategy is to use New Homes Bonus for future investment in regeneration and growth, as such it will be transferred to the Investment for Growth Reserve. This strategy continues to be supported by residents.



2.7 Pension Contributions

As an employer within the Lincolnshire Pension Fund, the Council is required to make contributions to the fund for current employees and to reduce any pension fund deficit in accordance with amounts provided by the Actuary of the scheme, Barnett Waddingham.

The employer's contribution rate for the period 2025/26 has been determined at 23.5% per annum.

In relation to the pension deficit, currently £10.395m as of 31 March 2024 (£8.793m 2023), the Council's strategy is to contribute an appropriate amount with the aim of removing the deficit over a 20-year period. The payment for 2025/26 is £0.692m (£0.666m 2024/25).

2.8 Reserves

The Council are requested to approve the movement on Reserves.

The level of the General Fund Working Balance will be set, within a minimum range of £2.0m - £2.5m. This minimum balance will represent funds available to mitigate risks the Council is facing in any one year and which will depend upon the robustness of the estimates within the budgets, the adequacy of budgetary control and external factors such as inflation and interest rates and the ongoing impact of Covid-19. In addition, such risks may also include changes in Government policy, further funding reductions post 2025/26 and other market factors.

The level of general reserves will continue to be closely monitored during the period of this MTFP in the context of protecting the Council from existing and

future liabilities. This is extremely important given the uncertainty around future funding levels on our income and expenditure. Reserves will continue to be maintained at a prudent level.

Earmarked reserves will be reviewed annually to ensure they are utilised to their best effect to support both revenue and capital projects and investment aligned to Corporate Plan priorities and to ensure that adequate reserves are held for longer term investment need.

Reserves held are invested in accordance with the Treasury Management Strategy. They are used to support internal borrowing thus saving interest payable with any interest received from their investment supporting the Councils revenue budget.

	CURRENT YEAR			MTFP		
RESERVE	2024/25 £	2025/26 £	2026/27 £	2027/28 £	2028/29 £	2029/30 £
General Fund Working Balance	2,418,928	2,262,328	2,141,628	2,141,628	2,141,628	2,141,628
Earmarked Reserves	16,468,061	12,657,461	13,124,161	13,164,961	13,024,261	13,521,161
Capital Receipts	898,152	5,718,654	5,837,858	5,866,577	5,895,952	5,905,952
TOTAL	19,785,141	20,638,443	21,103,647	21,173,166	21,061,841	21,568,741

The table below illustrates the projected Reserve Balances over the MTFP.

The table below reflects the movement on the General Fund Balance 2025/26

GENERAL FUND WORKING BALANCE MOVEMENTS	2025/26 £
Estimated Balance Brought Forward	2,418,928
Less Approved Use of Reserves	(182,000)
Add Contributions to Reserves	25,400
Grand Total	2,262,328

The table below details the estimated balances of Earmarked Reserves over the Medium-Term Financial Plan.

	CURRENT YEAR	MTFP				
EARMARKED RESERVES	2024/25 £	2025/26 £	2026/27 £	2027/28 £	2028/29 £	2029/30 £
Service Investment/Renewals	3,099,540	4,236,940	4,984,640	5,049,940	4,909,240	5,406,140
Contingency/Risk	5,748,134	5,320,234	5,104,734	5,080,234	5,080,234	5,080,234
Investment for Priorities	7,620,387	3,100,287	3,034,787	3,034,787	3,034,787	3,034,787
Grand Total	16,468,061	12,657,461	13,124,161	13,164,961	13,024,261	13,521,161

2.9 Medium Term Financial Analysis (Appendix 1)

The 5-year Medium Term Financial Plan 2024/25 has been updated during the budged process and reflects the total Funding Gap from 2025/26 to 2029/30, the Council has a number of projects and initiatives which will help meet the future funding gaps detailed in the table below.

	MTFP 2025/2026 - 2029/2030 5 YRS					
	2025/26 £	2026/27 £	2027/28 £	2028/29 £	2029/30 £	
MTFP - FUNDING GAP B/FWD	719,200	1,098,700	1,258,700	1,306,100	1,508,100	
Establishment	449,700	468,500	503,700	517,300	526,200	
Pressures	330,300	520,600	568,400	557,200	549,400	
Income Loss	76,700	87,200	69,200	57,500	8,900	
Savings	(198,400)	(57,100)	(149,300)	(218,400)	(248,200)	
Income Gain	(181,800)	(182,100)	(192,300)	(201,800)	(229,600)	
Inflation	7,900	9,300	0	(9,300)	93,900	
Contribution to Reserves	625,300	126,000	126,000	126,000	126,000	
Use of Reserves	0	(625,300)	0	0	0	
Decrease MRP	(4,800)	2,500	2,600	2,600	(100)	
Increase in Net Interest Receivable	(73,900)	(90,300)	(99,300)	(99,300)	(99,300)	
Movement in Funding:						
Council Tax Surplus	(275,600)	0	0	0	0	
Council Tax Yield	(123,400)	(250,500)	(345,800)	(446,700)	(558,400)	
Other Government Grants	(433,500)	(447,700)	43,600	134,900	129,000	
Business Rates	(917,700)	575,500	1,159,800	1,741,000	1,699,300	
MTFP - FUNDING GAP	0	1,235,300	2,945,300	3,467,100	3,505,200	

2.10 The Chief Finance Officer Statement on the Robustness of Estimates, the Adequacy of Reserves and the affordability of capital investments

In accordance with Section 25 of the Local Government Act 2003, the Council's Chief Finance Officer is required to report on the robustness of estimates, the adequacy of proposed reserves and the prudence of capital investment decisions. This information enables a longer-term view of the overall position to be taken.

Key factors in ensuring the robustness of estimates include the initial challenge process to establish budget options, essential project management for the proposals, monitoring and reporting arrangements and utilisation of key, skilled finance staff in drawing up detailed estimates and monitoring proposals going forward. Cross cutting and sound key assumptions are also vital to ensuring proper estimates. The key assumptions, i.e. pay awards, inflation, Council Tax, Business Rates, Government Grant and pension contributions are detailed within this report. It is essential that in order to secure a balanced budget the base estimates are considered robust. Budget changes have been built on amounts approved by the Corporate Policy and Resources Committee throughout the year, and changes approved under delegation. Changes to the base budget have been reported to both Prosperous Communities Committee and Corporate Policy and Resources Committee in February 2025.

Budget monitoring will be presented to management on a monthly basis and to Corporate Policy and Resources Committee quarterly throughout the financial year (or by exception).

The balance of General Reserves is considered to be adequate to cover risks, peaks and troughs and the investments proposed. A minimum General Fund Balance has been set at a range between £2.0m - £2.5m and is forecast to be within this range over the MTFP.

This represents.

- 54% of MTFP total 3-year deficit
- 11% of budget requirement
- 20 days of average gross expenditure cover (£0.113m per day)

The earmarked reserves as set aside by the Council at the year-end are independently verified by the external auditor.

The prudential borrowing regime places a duty on the Chief Finance Officer to ensure that the financial impact of decisions to incur borrowing are affordable both in the immediate and over the longer term.

Consideration of all new capital schemes and their revenue impact is undertaken alongside other revenue issues to ensure resources are appropriately allocated and impacts are reflected in the Prudential Indicators within the Treasury Management Strategy.

Despite the current economic uncertainty and issues around Local Government reform the Council remains in a stable financial position, with adequate reserves to deal with any economic impacts and work will continue to be undertaken to ensure that the Council is in a sound position to manage its budget within the anticipated funding reductions.

The professional opinion of the Chief Finance Officer on the overall adequacy of the total level of reserves and the robustness of estimates is integral to the sign off of the overall agreed budget. The Chief Finance Officer therefore confirms that the budget estimates are robust, the adequacy of reserves is satisfactory and the capital programme is affordable.

2.11 Risk Analysis (Appendix 2)

The Council maintains a Risk Aware strategy to decision making and maintains Strategic and Service Risk Registers as well as considering risk in all Business Cases and Committee reports.

We will continually assess financial risks associated with activities and mitigate these risk by the creation and utilisation of provisions, earmarked reserves and general reserves.

We will review and report on internal controls and governance arrangements and will address any significant issues.

We will report to the Governance and Audit Committee who will monitor the effectiveness of risk management and governance arrangements.

RISK	MITIGATION
Future Funding Levels	10% or £2.0m - £2.5m minimum General Fund Balance set. Which can be used to support a balanced budget should it be required giving the Council time to manage the implications of future settlement funding
Inflation underestimated	General Fund Working Balance
Borrowing Interest Rates under estimated	We budget at 100% borrowing need. In reality as we utilize our own cash reserves for some element of this borrowing (internal borrowing) saving on interest costs. It is therefore highly unlikely that there would be a budget impact.
Changes to Grant Funding	Initiatives and Projects would cease/reduce in line with Grant levels Earmarked reserves to cover volatility
Demand for services reduces level of income receivable	Commercial Contingency Budget of £0.100m in base budget and General Fund Working balance of £2.0m - £2.5m
Unforeseen events/emergencies/budget overspend (including Covid response and recovery)	Unexpected costs or income pressures which are not supported from government grant. General Fund Working Balance of £2.0m - £2.5m

General Fund Working Balance of between £2.0m - £2.5m
Commercial Contingency Budget £0.100m Budget Stability Reserve of £2.3m

2.12 Sensitivity Analysis

Within the MTFP in relation to assumptions and risks, the table below shows the effect of change on the main assumptions.

Impact of +/-	Equates to +/-	
1% Pay award	£0.164m	
1% Council Tax	£0.081m	
1% Business Rates	£0.067m	
1% Non-Pay Budget	£0.251m	
1% Interest on balances	£0.100m	
1% on Borrowing	£0.265m	
1% on Fees and Charges	£0.073m	

3.1 Introduction

The Council presents a Balanced Revenue Budget for 2025/26 and is represented over our Service Clusters.

Our People – Strategic Focus: Health and Wellbeing, Education and Skills, Vulnerable Groups and Communities i.e. Benefits, Homelessness and Housing, Community Grants, Employment and Skills Partnership, Arts and Leisure **Our Place –** Strategic Focus: Economy, Housing Growth, Public Safety and Environment i.e. Building Control, Licensing, Food Safety, Car Parks, Asset Management, CCTV, Domestic Waste Collections, Development Control, Economic Development

Our Council – Strategic Focus: Customer, Finances, Staff and Members i.e. Finance, Human Resources, Committee Administration, ICT, Change Management, Elections, Corporate Fraud, Debtors, Local Tax Collection, Local Land Charges, Crematorium, Commercial Properties, Customer Relations, Green Waste Services, Bulky Waste Collections, Trade Waste, Markets

3.2 Settlement Funding 2025/26

The Settlement Funding Assessment determines the Council's local share of Business Rates and provides details of other Core Funding Grants, and any additional Grants the Minister announces. Whilst the final settlement funding has yet to be announced, this draft budget has been prepared based on the Provisional Settlement issued in December 2024, after which no significant changes are expected. The announcement for West Lindsey included.

A one-year Settlement covering 2025/26 which included the following: -

- An additional year of New Homes Bonus £0.499m
- A one -off Funding Guarantee grant worth £586k.
- A new 'Recovery Grant' worth £0.305m
- Removal of the Rural Services Delivery Grant

In additional changes to the referendum limits on Council tax increases to 2.99% or £5 whichever is the higher.

The elements of our Core Funding are detailed in the table below.

	Actual	Provisional
West Lindsey	2024/25	2025/26
	£m	£m
Settlement Funding Assessment	3.375	3.425
Compensation for under-indexing the business rates multiplier	0.657	0.691
Council Tax Requirement excluding parish precepts	7.752	8.121
New Homes Bonus	0.845	0.499
Rural Services Delivery Grant	0.644	0.000
Services Grant	0.021	0.000
Grants Rolled In	0.017	0.000
Recovery Grant	0.000	0.305
Funding Guarantee Grant	0.316	0.586
Domestic Abuse/Safe Accommodation Grant	0.034	0.035
Core Spending Power	13.662	13.662

3.3 Revenue Budget 2025/2026

	Base Budget	Forecast Budget	Forecast Budget	Forecast Budget	Forecast Budget	Forecast Budget
Cluster	2024/25	2025/26	2026/27	2027/28	2028/29	2029/30
	£	£	£	£	£	£
Our Council	8,224,800	8,461,200	8,916,100	9,353,300	9,408,000	9,720,800
Our People	1,715,100	2,121,700	2,117,800	1,991,400	1,994,300	2,053,700
Our Place	4,705,100	5,052,900	5,006,600	5,033,700	5,160,500	5,321,100
Grand Total	14,645,000	15,635,800	16,040,500	16,378,400	16,562,800	17,095,600
Interest Receivable	(658,200)	(524,700)	(477,700)	(475,600)	(475,000)	(474,300)
Investment Income -						
Property Portfolio	(1,568,400)	(1,552,700)	(1,594,600)	(1,659,700)	(1,710,900)	(1,726,000)
Drainage Board Levies	531,900	556,100	585,700	612,300	641,500	673,500
Parish Precepts	2,700,700	2,823,900	2,880,400	2,938,000	2,996,800	3,056,700
Interest Payable	692,700	686,000	825,300	845,500	809,100	772,900
MRP/VRP (repayment of						
borrowing)	959,300	980,100	987,400	934,400	913,100	880,400
Net Revenue						
Expenditure	17,303,000	18,604,500	19,247,000	19,573,300	19,737,400	20,278,800
Transfer to / (from)						
General Fund	(52,700)	(156,600)	(120,700)	0	0	0
Transfer to / (from)						
Earmarked Reserves	1,248,600	2,689,500	(9,200)	681,500	887,600	915,100
Amount to be met from						
Government Grant or						
Council Tax	18,498,900	21,137,400	19,117,100	20,254,800	20,625,000	21,193,900
	1					
Funding Income				[[
Business Rate Retention		0.054.000		4 000 700	4 470 000	4 9 4 4 7 9 9
Scheme	5,796,700	6,654,900	5,219,100	4,692,700	4,170,000	4,211,700
Collection Fund Surplus -	000.000	075 000	0			0
Council Tax	290,000	275,600	0	0	0	0
Parish Councils Tax	0 700 700	0.000.000	0.000.400	0.000.000	0.000.000	0.050.700
Requirement	2,700,700	2,823,900	2,880,400	2,938,000	2,996,800	3,056,700
New Homes Bonus	845,300	499,400	0	0	0	0
Other Government Grants	1,113,900	2,735,000	1,224,200	732,900	641,600	647,500
Council Tax Income	7,752,300	8,148,600	8,558,100	8,945,900	9,349,500	9,772,800
		04 407 400				
TOTAL FUNDING	18,498,900	21,137,400	17,881,800	17,309,500	17,157,900	17,688,700
Delensed Durlant /						
Balanced Budget /			1 225 200	2 0 45 200	2 467 400	2 505 200
Funding Target	0	0	1,235,300	2,945,300	3,467,100	3,505,200

3.4 Base budget movements

The Budget of £21,137,400 (£18,498,900 2024/25) is proposed for approval and reflects an increase of £2,638,500 (including movements in reserves). The significant movements are detailed below.

Service Clusters

- £0.761m staff resourcing, pay awards and changes to Employers National Insurance, employers contribution rates and increased Pension Deficit Contribution
- £0.100m for the continuation of 24 hour CCTV service
- £0.015m inflation applied to supplies and services, premises, transport and employees
- £0.132m Contracts
- £0.019m reduction in revenue contingency budgets
- £0.146m Fees and Charge Review
- £0.019m reduction in income for the Wellbeing Contract

Other Operating Expenditure

- Interest payable on borrowing budget reduces due to predicted decreases in interest rates and expected actual borrowing for treasury purposes and changes to the capital programme £ (0.007m).
- Interest receivables decrease due to reducing interest rates and balances reducing the Council can expect reduced returns on its investments £0.134m.
- Increase in Drainage Board Levies £0.024m.
- Increase in the repayment of borrowing (MRP/VRP) £0.021m.

Additional Funding

- £0.396m Council Tax increase of 2.98%
- £0.858m Business Rates 1-year Financial Settlement
- £1.525m Extended Producer Responsibility funding (transferred to reserves)
- £0.096m Provisional Funding Settlement

The movement in net contributions from reserves total £1.337m.

Capital Investment Programme 2025/26 – 2029/30

4.1 Introduction

The draft Capital Programme 2025/26 to 2029/30 provides a plan of future capital investments, this is reviewed annually and may result in significant change as business cases for schemes are developed or schemes re-profiled over financial years due to external factors.

Members are requested to approve the Capital Programme and approval to spend for Business as Usual activity for 2025/46.

4.2 Asset Management Plan

The Capital Programme takes account of the objectives of the Asset Management Plan and the resources required to achieve these objectives.

Service Cluster	Estimate 2025/26 £	Estimate 2026/27 £	Estimate 2027/28 £	Estimate 2028/29 £	Estimate 2029/30 £	Total Capital Programme £
Our Council	547,100	99,300	149,600	96,100	67,700	959,800
Our People	1,632,400	736,200	736,200	736,200	736,200	4,577,200
Our Place	6,427,916	105,000	479,400	928,800	335,000	8,276,116
Corporate	35,200	0	0	0	0	35,200
Grand Total	8,642,616	940,500	1,365,200	1,761,100	1,138,900	13,848,316

4.3 The Summary Capital Programme

The overall Capital Investment Programme totals £13.848m however, £8.533m relates to the approved Capital Budgets (Stage 3 and Business as usual) with the remainder of £5.315m being pipeline projects. Only approved Capital Budgets will be monitored throughout the financial year.

The 4 levels of the Programme are detailed below.

- Pre-stage 1 Business Case in preparation
- Stage 1 Budget approved requires full business case.
- Stage 2 Business case approved.
- Stage 3 and Business as Usual (BAU) Approved to spend and funding secured.

Stage	2025/26	2026/27	2027/28	2028/29	2029/30	Total
	£	£	£	£	£	£
BAU	1,469,200	904,500	1,355,200	1,731,100	1,138,900	6,598,900
Pre-Stage 1	30,000	0	10,000	30,000	0	70,000
Stage 1	35,200	0	0	0	0	35,200
Stage 2	5,134,670	0	0	0	0	5,134,670
Stage 3	1,973,546	36,000	0	0	0	2,009,546
Grand Total	8,642,616	940,500	1,365,200	1,761,100	1,138,900	13,848,316

There are a number of significant programmes of work, which at this time have not been subject to a full financial appraisal, and to that end Members should be aware that the estimates within this programme could vary significantly.

The details Capital Investment Programme is attached at Appendix 4 for consideration and recommendation to Council.

4.4 Capital Investment Financing

The proposed funding for the Capital Programme 2025/26 – 2029/30 is analysed below.

CAPITAL FINANCING	Estimate 2025/26 £	Estimate 2026/27 £	Estimate 2027/28 £	Estimate 2028/29 £	Estimate 2029/30 £	TOTAL CAPITAL INVESTMENT £
Grants & Contributions etc	2,126,082	736,200	736,200	736,200	736,200	5,070,882
Useable Capital Receipts	51,700	0	0	10,000	0	61,700
Reserves	6,066,434	204,300	629,000	1,014,900	402,700	8,317,334
Borrowing	143,000	0	0	0	0	143,000
Section 106 Contributions	255,400	0	0	0	0	255,400
Total Capital Programme Funding	8,642,616	940,500	1,365,200	1,761,100	1,138,900	13,848,316

4.5 New Bids

Members should be aware that the Capital Investment Programme has new bids for 2025/26.

- Collection of Food Waste
- Trinity Arts Centre Improvements
- ERP Systems Phase 2

5 Treasury Management 2025/26

- **5.1** The full Treasury Management Strategy, Minimum Revenue Provision Policy and Investment Strategy has been scrutinised by the Governance and Audit Committee and will be presented to Council for approval.
- **5.2** Taking into account both the revenue and capital budget implications as detailed above, the following table reflects our forecast treasury position.

5.3 The Capital Financing Requirement reflects the level of overall approve borrowing for capital purposes, net of any Minimum Revenue Provision (MRP) which is an annual amount charged to the taxpayer reflecting repayment of the borrowing over the life of the asset.

£m	2023/24 Estimate	2024/25 Estimate	2025/26 Estimate	2026/27 Estimate	2027/28 Estimate			
Capital Financing	Capital Financing Requirement							
Adjustment A	1.065	1.065	1.065	1.065	1.065			
Prudential Borrowing	35.958	35.007	34.173	33.188	32.257			
Total CFR	37.023	36.072	35.238	34.253	33.322			
Of which: Commercial Investment Property	19.537	19.099	18.661	18.224	17.786			
Movement in CFR	-2.414	-0.952	-0.834	-0.984	-0.931			

Movement in CFR represented by								
Net borrowing need for the year (above)	-0.736	0.000	0.143	0.000	0.000			
Less MRP and other financing movements	-1.228	-0.937	-0.962	-0.969	-0.916			
Capital Receipts from Loan Principal repaid	-0.450	-0.015	-0.015	-0.015	-0.015			
Movement in CFR	-2.414	-0.952	-0.834	-0.984	-0.931			

6. Pay Policy Statement (Appendix 6) and Human Resources Statement (Appendix 7)

6.1 The Pay Policy Statement

The Human Resource Statement details the budgeted full-time equivalents of 265.03 By Cluster and Business Unit.